\wedge

CUATRECASAS

2023 EDITION

Market Trends in Iberian Private Equity Transactions

Contents

| Cuatrecasas overview | 3 |
|--|----|
| Private Equity market outlook in Iberia 2022 | 4 |
| Spain | 4 |
| Portugal | 8 |
| Our Private Equity practice | 11 |
| Market trends in Spain and Portugal | 13 |
| Spain: Study overview | 16 |
| Spain: 2022 Market trends at a glance | 27 |
| Portugal: Study overview | 28 |
| Portugal: 2022 Market trends at a glance | 36 |
| Key contacts | 37 |

Cuatrecasas overview

THE LAWYER European Law Firm of the Year, 2022

<u>00</u>0

Through our highly specialized legal teams with extensive knowledge and experience, we advise on all areas of business law. We help our clients with the most demanding matters wherever they are based.

TALENT

A multidisciplinary and diverse team of over **1,200 professionals across 26 nationalities.** Our people are our strength and we are committed to being inclusive and egalitarian.

EXPERIENCE

We have a **sectoral approach** and focus on all types of business. With extensive knowledge and experience, we offer our clients the **most sophisticated advice**, covering ongoing and transactional.

INNOVATION

We foment an innovation culture applied to the legal activity, which combines training, procedures and technological resources to contribute greater efficiency.

SPECIALIZATION

We offer optimal value thanks to our highly specialized teams who apply a cross-sectoral approach to our clients' business to offer efficient solutions.

Chambers IFLR1000



Recommended in the main areas of law in Europe and Latin America THE LAWYER

Firm of the year in the Iberian Peninsula, 2020 and 2022



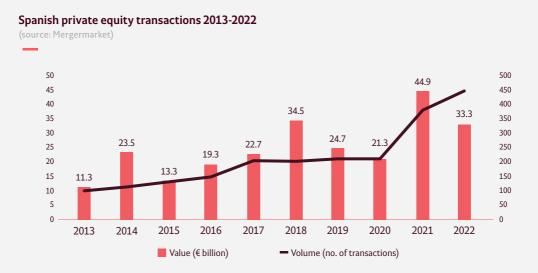
Fifth most popular international law firm in Latin America, 2021

Private Equity market outlook in Iberia 2022

SPAIN

General summary of the market

The Spanish private equity industry continues to grow, reaching another milestone, in terms of number of transactions. While the value is lower compared to 2021, when all records were broken and the transactions market reactivated after the COVID era, private equity had one of the highest transaction values, higher than almost every year in the past.

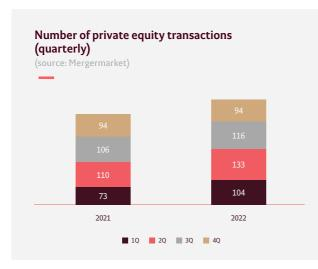


According to data produced by Mergermarket in Spain, 447 transactions were registered in 2022, totaling \in 33.3 billion, representing a -26% decrease in transaction value and a 17% increase in the volume of those transactions.

Other sources, such as TTR and the Spanish Venture Capital & Private Equity Association (SPAINCAP), show this same trend.

Criteria: Private Equity transactions (Buyout, Exit, Buy and Build) announced between 01/01/2022 - 31/12/2022 Target or Bidder or Seller Dominant Geography: Spain

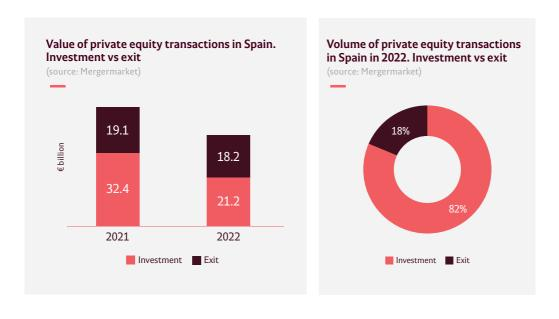
CUATRECASAS



The private equity market has proved resilient, but it has also been slowing down gradually, particularly in the last quarter, strongly influenced by the global macroeconomic challenges, including the energy crisis, the Ukraine war, spiraling inflation and higher interest rates.

In 2022, the value of investments decreased compared to the previous year (-35%) and lost weight to sales, which dropped 5%.

However, in terms of transaction volume, the weight of investments increased slightly, standing at 82% of all transactions.



Source of investment

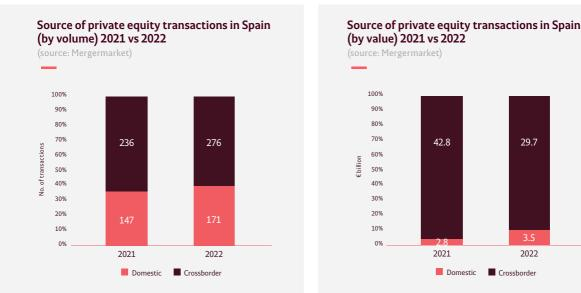
The market is still dominated by crossborder transactions: both in number (62%) and value (83%). However, the value of domestic transactions increased significatively, bucking the trend.

International investors continue to focus on high-value transactions, while national players participate in lower-value transactions.

International investors are focusing more on large deals

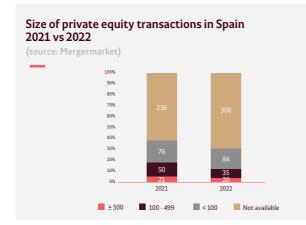
29.7

2022



US and UK-based private equity investors led inbound transactions in Spain, both in volume and value.

Type of transactions



Size

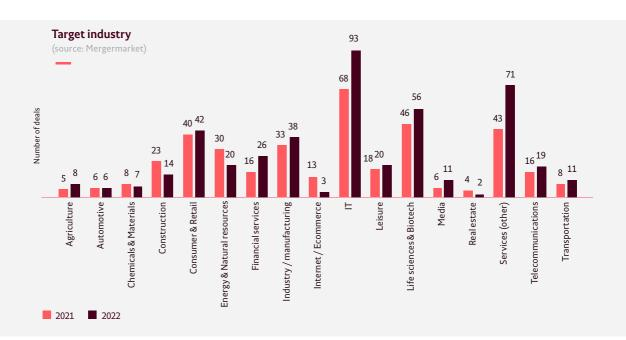
The market grew in smallmiddle market (particularly in transactions lower than 100 million), and it contracted in high-end deals.

CUATRECASAS

Industries

Transaction volume by industry continued to be similar to that of recent years, with two thirds of all activity concentrated in the technology sector (the outstanding leader with 21% of private equity transactions), services (16%), life sciences (13%), retail & consumer (9%), industry (9%) and financial services (6%).

All industries grew compared to 2021, except for internet/e-commerce, real estate, construction, energy and chemicals. This growth was particularly outstanding in some industries such as media (83%), services (65%), financial services (63%), and agriculture (60%).



 $\stackrel{\frown}{\sim}$

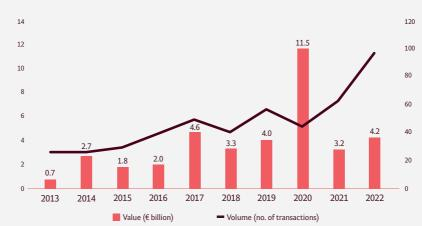
PORTUGAL

General summary of the market

As in Spain, private equity transactions have increased in Portugal, with 2022 seeing a record number of deals: 96, which is 55% more than in 2021. The value has also increased in Portugal by 30%, returning to 2019 figures.

Portuguese private equity transactions 2013-2022

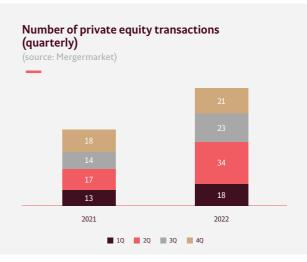
(source: Mergermarket)



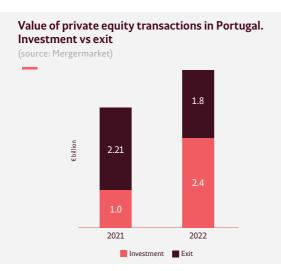
In spite of the fluctuations, the compound annual growth rate (CAGR) along the 10-year period shows positive trends in the Portuguese market, both in volume (15.6%) and in value (21.3%).

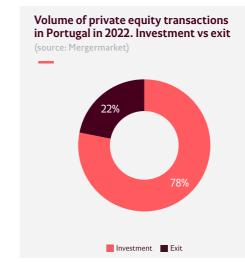
The data produced by Mergermarket is corroborated by other sources, such as Transactional Track Record (TTR), which shows an 8.9% growth in volume and a 28% growth in value of private equity deals in this market.

The year started off auspiciously, with significantly more deals than in the January of the previous year. However, the beginning of the war in Ukraine and the additional sources of uncertainty at the geostrategic, economic and financial levels resulted in a downward trend during the first quarter. After this initial drop between February and April, the market rebounded and the deal flow for the rest of the year was relatively constant, with the second and third quarters being —as usual—the busiest ones. May-June and September-October were both peak periods.



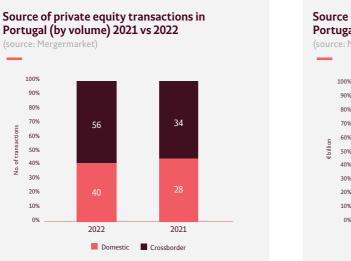
In 2022, there were 75 investment deals and 21 exit deals, which means that investment deals represented 78% of the total volume, but only 57% of the total value. Compared with 2021, investments saw a sharp increase in volume (+92%) and value (+137%), while exits were less frequent (-9%) and their aggregate value decreased (-19%).



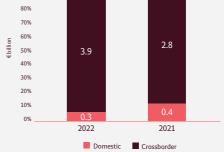


Source of investment

Despite only 58% of the deals in Portugal being crossborder, they accounted for 93% of the total transactional value, amounting to \leq 3.9 billion. This indicates that international investors are still driving high-value deals, while national players are taking part in lower-value ones.



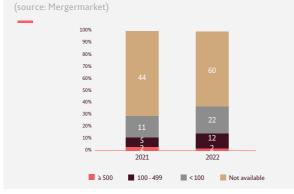




 \sim

Type of transactions

Size of private equity transactions in Portugal 2021 vs 2022



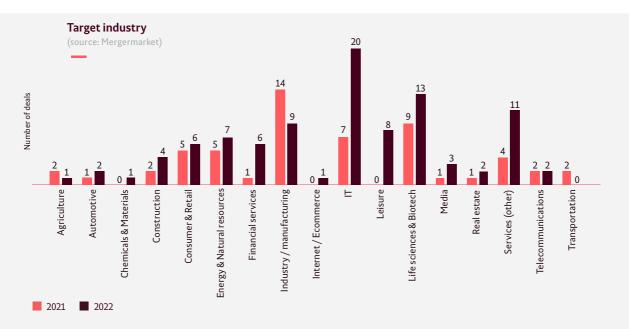
Size

With high-end deals being a steady minority in Portugal, the market grew due to deals valued between €5 and €100 million, which more than doubled in volume, as well as mid-value deals valued between €100 and €499 million, which doubled in volume.

Industries

The IT industry saw some of the most deals in 2022, with 20 deals (almost three times more than in 2021), as well as financial services, which saw 6 deals (a marked increase from 1 in 2021 and none in 2020); other services, which saw 11 deals (up from the 4 of last year); and media, which saw 3 deals. Although most industries grew, industry/manufacturing and agriculture were outliers, seeing no growth.

Technology accounted for 21% of total private equity activity, life sciences for 14%, non-financial services for 11%, and industry/manufacturing for 9%. Together, these four industries represented more than half of all private equity deals.



CUATRECASAS

Our Private Equity practice

One of the most active teams with multidisciplinary capacity and extensive experience in private equity transactions Our large and specialized team advises clients on designing, negotiating, and implementing private equity investments and acquisitions, as well as on private equity recapitalization transactions and divestments. Our team also includes experts in setting up funds, the financing of portfolio companies and restructuring transactions. We place special emphasis on designing innovative strategies and implementing investment and divestment structures that are optimum and efficient from a tax and commercial perspective.

We regularly advise national and international private equity firms and funds, fund sponsors, management companies, investors, portfolio companies, and banks and financial institutions on all aspects and stages of a wide range of investment, financing, and acquisition transactions.

Chambers, 2021

"Has a large market share in private equity deals"

Chambers, 2022

"Strong practice group handling a broad spectrum of domestic and cross-border corporate matters for clients including private equity houses." Large market share: In 2022, we were involved in over 70 private equity and venture capital transactions both in Spain and Portugal.


Relevant experience: We have participated in some of the largest and most complex transactions in recent years, including the largest in 2021/2022.

Crossborder vision: We regularly advise major international private equity firms on their investments in several jurisdictions, particularly in Spain, Portugal and Latin America.

Highly recommended firm in Private Equity (Spain and Portugal)



 \sim



Market trends in Spain and Portugal

Significant trends in Cuatrecasas deals

This study, an overview of market trends in private equity transactions in Spain and Portugal, analyzes the most significant deals on which Cuatrecasas advised. The study analyzes 51 private equity deals signed in 2021 and 2022 (36 in Spain and 15 in Portugal) with transaction values over €10 million in Spain and without limitation in Portugal. It does not include venture capital transactions, as they have their own features and market trends. Unless otherwise specified, all the charts include the figures for 2021 and 2022.

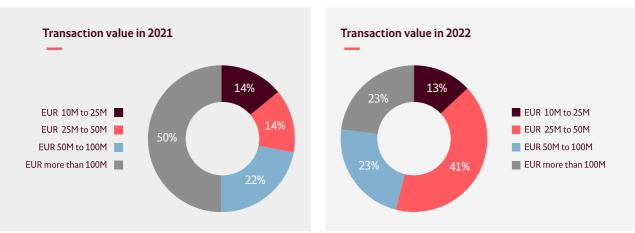


Study overview

In 2021, half of the transactions that Cuatrecasas advised on were valued at over €100 million; however, in 2022, middle market transactions gained traction, with 64% of all transactions valued between €25 and €100 million.

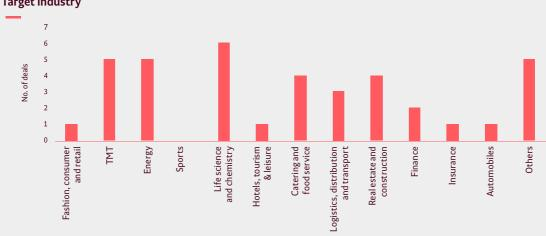
In 2022, middle market transactions gained traction

 \sim



As always, investment was highly diversified across different sectors, with the life sciences, energy, and technology, media, and telecommunications (TMT) sectors being particularly active.

Despite the high level of investment by private equity funds in the veterinary sector in 2022, the majority of these deals were relatively small, with a value of less than €10 million, meaning they are outside the scope of this study. Furthermore, many of these transactions were structured as asset deals, not as share deals in Spain.

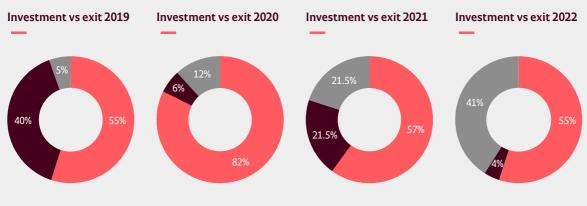


Target industry

The trend continues, and investments were once again dominant with 89% of the transactions if we consider secondary buyouts ("SBOs"), where a private equity firm sells its investment to another private equity firm. There was only one pure exit transaction in 2022. However, SBOs experienced significant growth, amounting to more than 40% of the deals.

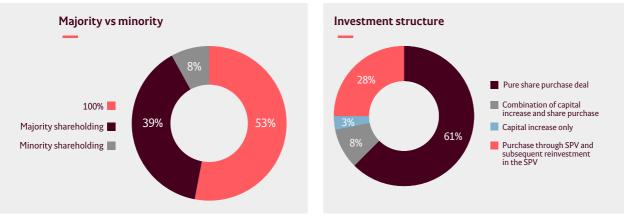
Secondary buyouts increased significantly in 2022

Although the increase in SBOs is due to several factors, it is largely caused by the high liquidity of funds due to the broad and successful capital-raising processes of recent years.



Investment Exit SBO

When a private equity fund invests, the most common transaction continues to be one in which it buys 100% of the target company's capital stock or takes a majority shareholding through a pure share purchase deal. This contrasts with venture capital transactions, where pure share purchase deals are rare and where the fund usually takes a minority shareholding in the company through a capital increase. More than one-quarter of transactions continue to be ones in which the private equity fund, instead of buying a majority shareholding directly, buys the target company through a special purpose vehicle (SPV), after which the seller reinvests in the SPV, usually through a capital increase. This formula was used in the majority of deals in which the fund acquired a majority stake (85% of cases in 2022). This is due to the ease of regulating the relationships among the different shareholders in the vehicle that owns the entire capital of the target.



When the fund acquires a majority shareholding, the fund buys 100% of the target company through an SPV and managers or founders reinvest in the buyer's SPV

Deal process

The number of private equity transactions run as auctions increased considerably on previous years, particularly in 2021, when more than half of the transactions were auctions with expedited deadlines due to the pandemic. This trend changed dramatically in 2022, when only 18% of the deals were beauty contests with multiple prospective bidders (all within the framework of an SBO process). This is mainly attributed to the uncertainty brought about by the war in Ukraine.



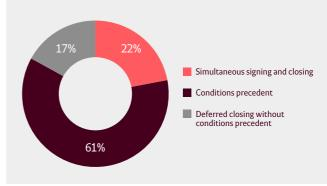
Due to the uncertainty brought about by the war in Ukraine, in 2022, there were far fewer auctions than in previous years

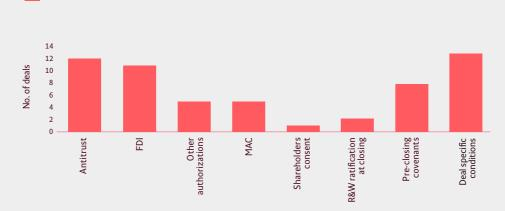
During the first year of the pandemic, there were fewer transactions with conditions precedent (47% in 2020). In our experience, this was probably because, unless conditions precedent were strictly necessary, the uncertain circumstances made parties prefer fast transactions with simultaneous signing and closing. In 2021, transactions returned to more usual percentages, a trend that continued into 2022, when figures remained similar to those of the previous year.

 \sim

Although the transactions included a range of conditions precedent, the most common were (i) approval by the antitrust authorities; (ii) foreign direct investment (FDI) authorization; and (iii) more ad hoc conditions precedent related to the deal, mostly third-party waivers (i.e., lenders, suppliers or other parties' consent due to change of control clauses), or the execution or non-termination of certain agreements.

Simultaneous signing and closing vs deferred closing





Types of conditions precedent

Almost all the deals that included conditions precedent did so because of the need for regulatory approval—particularly antitrust clearance—and FDI screening.

The market has gradually been internalizing the implementation of a prior authorization system for FDIs. This is especially true for the private equity sector, where a preliminary analysis was needed for most deals involving international parties, given funds' interest in strategic sectors. Finally, over half of these transactions required a condition precedent due to the need for FDI regulatory approval. More than half of the transactions required a condition precedent due to the need for regulatory approval In our experience, the Council of Ministers in Spain takes around five months to authorize deals that require a prior FDI authorization. However, a new regulation to implement the FDI screening mechanism is expected in 2023. This had been forecasted for 2022, but it never came to fruition. As the new rules will likely reduce the number of cases where the authorization of the Council of Ministers is necessary, we predict that the period to obtain FDI clearance for M&A transactions will be shorter than it is currently.

Another important novelty for 2023 is that Regulation (EU) 2022/2560 of the European Parliament and of the Council of 14 December 2022 on foreign subsidies distorting the internal market, known as the Foreign Subsidies Regulation (FSR), which entered into force on January 12, 2023, will apply from July 12, 2023.

Generally, the FSR affects all undertakings that receive foreign subsidies. However, it will be particularly relevant to M&As, as concentrations must be notified in certain cases if foreign subsidies that distort the internal market have been granted; failure to do so will result in serious consequences. This means that, in addition to the analysis required for merger control and FDI, an analysis will have to be carried out to determine whether the transaction requires the European Commission's authorization under foreign subsidies rules, which will affect the terms and costs of the transaction. Although the FSR will apply from July 12, 2023, the prior notification requirements to obtain authorization for concentrations will not apply until October 12, 2023.

From October 12, 2023, concentrations may require a new prior authorization from the EU in certain cases if foreign subsidies that distort the internal market have been granted

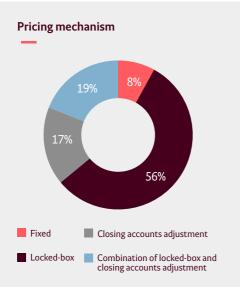
Before 2020, almost half the transactions requiring regulatory approval included a hell or high water clause. This trend changed in 2020 and 2021, when only around 12.5% of the transactions included them. In 2022, this figure rose slightly to 25%. These agreements sometimes stipulated that the conditions the authorities could impose had to be accepted unless they were overly burdensome or exceeded certain limits.

From 2019 to 2021, there was a progressive decrease in the use of break-up fees, in the event the closing did not occur or the closing obligations were breached (30%, 25% and 0%, respectively). However, in 2022, the use of break-up fees rebounded to almost 30% of the transactions with deferred closing. The percentage of the purchase price to be paid as a penalty varied, at times reaching 10% or 15%, and other times—more symbolically—being below 1%.

Conditions subsequent are not used because, once the transaction is closed and the property transferred, reverting back to the pre-purchase stage is difficult.

In 2022, 30% of transactions with deferred closing included a break-up fee

Consideration and pricing mechanisms

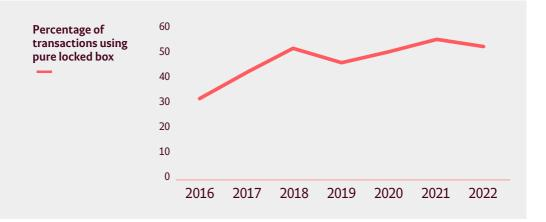


Locked-box mechanism is consolidated again in 2022 as the most used pricing mechanism

As in traditional private M&A transactions, the completion accounts or closing accounts adjustment and locked-box mechanisms are used most commonly, together with the fixedprice mechanism.

Although the completion accounts and lockedbox mechanisms have their pros and cons for both parties, the completion accounts mechanism has been considered buyer friendly, while the locked-box mechanism has been considered seller friendly. However, in recent years, the use of the locked-box mechanism has significantly increased and has been consolidated as the most used pricing mechanism, regardless of whether it is a sellside or buy-side transaction.

During 2021 and 2022, 56% of transactions used a pure locked-box mechanism, 17% the completion accounts mechanism, 8% the fixed-price mechanism, and 19% a mechanism combining the locked-box and completion accounts mechanisms.



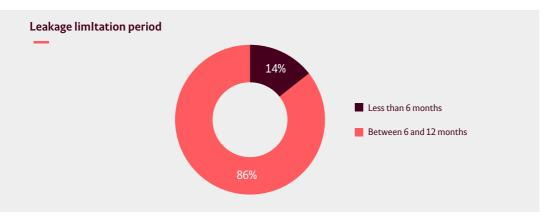
As the financial risk is transferred to the purchaser on the locked-box date within the locked-box mechanism, and because the purchaser can benefit from the profits generated from that date while the price is paid at closing, the seller will try to seek compensation, usually by using equity tickers or ticking fees. Typically, they are structured as a fixed daily amount from the locked-box date or signing date until the closing date, or, more rarely, as a fixed daily rate.

Although negotiating an equity ticker was previously uncommon in Spain, it is increasingly used. In 2021, 27% of locked-box transactions included one, and this trend has continued into 2022, with 31.25% of them doing so.

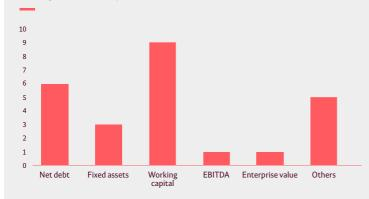
While the use of equity tickers in locked-box transactions continues to grow, adding an interest to the leakage amount is still uncommon

The seller's liability under leakage compensation is either capped at the leakage amount effectively received, or expenses and taxes are added. However, only in 14% of transactions was leakage increased by the agreed interest accrued from the leakage date.

The most common limitation period is 6 to 12 months. There are no transactions with a limitation period exceeding 12 months.

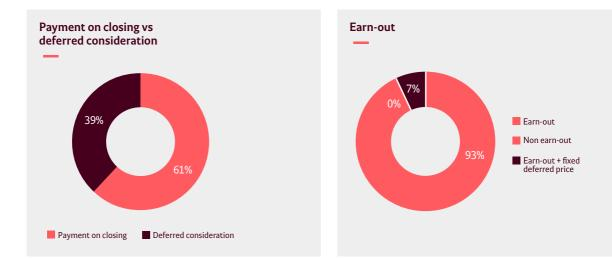


Even though the locked-box mechanism has become the most used pricing mechanism, the completion accounts mechanism was still used in 36% of the deals (if a combination of locked-box and completion accounts transactions are included), in which net debt and working capital were the most widely used financial parameters for the post-closing adjustment.



Closing accounts adjustment - Financial parameters

In 2022, working capital was used in 75% of the deals as the financial parameter for the post-closing adjustment

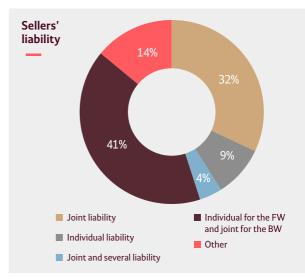


As in previous years, up to 39% of transactions included payment of deferred consideration, which were in all cases earn-outs or a combination of fixed deferred price and earn-outs. Following a trend that started in 2018, no transaction with deferred consideration had only a fixed deferred price. When an earn-out is agreed, in almost 30% of the deals, covenants to protect the seller were included. Most earn-outs are linked to EBITDA or, in general, to the company's benefits.

Warranties

Representations and warranties (R&Ws) are negotiated in share and purchase agreements (SPAs) under standard M&A practice. The agreed remedies for a breach of R&Ws are the buyer's only remedies against the seller if fundamental or business warranties are breached.

In 2021 and 2022, when there was more than one seller, their liability was usually joint or individual, or a combination of both (individual for the fundamental warranties and joint for the business warranties). Joint and several liability was hardly seen.



Unlike venture capital transactions, where indemnification can sometimes be in cash or, at the investors' discretion, the target company's shares, warranty payments in private equity transactions are almost always cash.

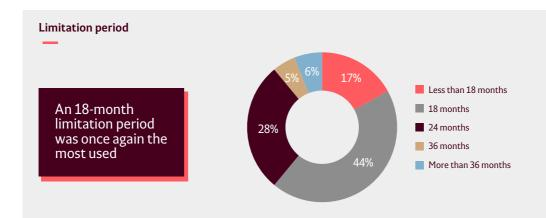
In 92% of transactions with a deferred closing, the seller was considered to repeat the R&Ws on completion.

CUATRECASAS

Warranty limitations

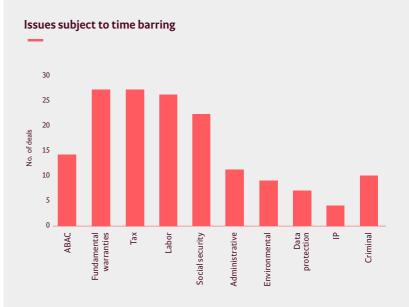
SPAs are usually limited quantitatively and temporarily. However, those limits differ depending on whether there is an investment or an exit and whether warranty and indemnity (W&I) insurance is taken out.

Although in 2018 and 2019 the seller was usually liable for a 24-month period after closing, during 2020 and 2021, an 18-month limitation period became the most used (in 46% of the transactions), a trend that continued into 2022 (in 40% of the transactions), replacing the longer periods of previous years.



Subjecting specific issues to time barring as provided by law or regulations is common practice, mainly in tax, labor and social security matters, as well as damages related to the breach of a fundamental warranty. However, it is also common in criminal, environmental, administrative, data protection, intellectual property, and anticorruption matters.

There are usually upper and lower limits on monetary limitations



Excluding clean exits, since 2020, the most used liability cap for business and tax warranties is between 20% and 30% of the purchase price

Liability for business and tax warranties was generally capped (usually under 50% of the purchase price), in contrast to fundamental warranties, which were usually limited to the purchase price (75%) or not limited at all (19%). In 2021 and 2022, the most common liability cap for business and tax warranties was between 20% and 30% of the purchase price. This is without considering clean exits, which increased considerably over the past two years.



In 2022, the pre-2021 trend returned, where in all exit or SBO transactions, either the private equity fund (i) was not held liable for breach of business or tax warranties due to the agreement of a W&I insurance; or (ii) had a liability capped at less than 1% of the purchase price without the agreement of a W&I insurance. This had been common practice before 2021, but that year only saw it happening in 40% of the transactions.

Another trend that is becoming increasingly common in clean W&I insurance transactions is that in the SPA, the seller (typically a private equity fund) only grants and is only liable for fundamental warranties. Business and tax warranties are provided in a separate document known as the management warranty deed, which is executed between the target management (as warrantors) and the buyer. This is because private equity funds, as financial investors, consider that the management team is in a better position to grant business warranties that reflect how the company is run on a day-to-day basis, even if the management team's liability is often capped at a symbolic €1 in the management warranty deed.

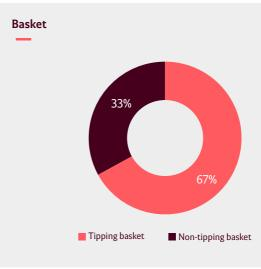
As usual, in all transactions in which private equity funds invested, either industrial sellers granted business and tax warranties or W&I insurance was agreed. In exits or SBO transactions, the private equity fund was not held liable for breach of business or tax warranties

The granting of business and tax warranties through a management warranty deed is becoming increasingly common Regarding lower limits (and excluding W&I insurance transactions), (i) the seller was not usually obliged to indemnify for losses if each loss, considered individually, was less than a certain amount (*de minimis* exclusion or *de minimis* amount); and (ii) almost all deals included a basket or threshold. In these cases, the seller is not liable for damages unless the aggregate amount of the claim, together with all the claims (each over the *de minimis* amount), exceeds the basket/ threshold amount.

In most transactions we saw tipping baskets, which means the seller is liable for the entire amount and not merely for the excess if the aggregate of claims exceeds the basket amount (67%

took the form of tipping baskets and 33% of non-tipping baskets).

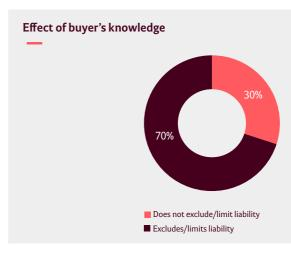
The basket amount is still usually below 1% of the purchase price, averaging 0.69% for nontipping baskets and 0.57% for tipping baskets. The *de minimis* amount was significantly lower in 2020 at an average of 0.02%, compared to an average of 0.118% in 2021, but it decreased again in 2022 to an average of 0.05%.



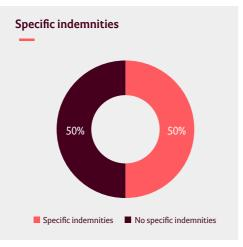
Buyer's knowledge

In Spain, the impact of a buyer's actual or deemed knowledge on claims for breach of warranties is usually negotiated under SPAs. More than 90% of the SPAs stated whether the buyer's knowledge of an inaccuracy in R&Ws limits the seller's liability for breach of warranties. Of this 91.6%, in almost 70% of transactions, the buyer's knowledge excluded or limited the seller's liability. The other 30% of transactions did not include limitations on the buyer's remedies if the buyer was previously aware of an inaccuracy or breach.

Although in previous years the percentage of the so-called pro-sandbagging clauses (not excluding liability) versus anti-sandbagging clauses (excluding liability) was more or less the same (with anti-sandbagging clauses being slightly more common), the difference has since become more pronounced in favor of anti-sandbagging clauses, particularly in 2021 and 2022.



Since 2021, there have been more transactions with an antisandbagging clause than with a prosandbagging clause



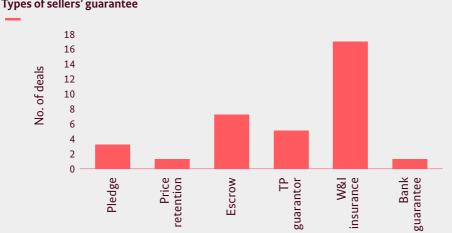
Specific indemnities

Specific indemnities are ad hoc indemnity remedies negotiated when the risk of a specific loss is high, but not 100% certain. They are not usually subject to any limitation and do not have to follow the claim procedure negotiated under the SPA. For several reasons, specific indemnities were included in 50% of transactions.

Buyer's remedies against seller's liability

To seek security against the seller's liability, including a buyer's remedy in the SPA is common. In general, during 2021, funds were less demanding in the seller's guarantees, either because they were buying highly demanded assets or because the valuation was beneficial and there was no need for further guarantees. However, in 2022, the figures returned to more usual levels, with 77% of agreements including a seller's guarantee in case of breach of its R&Ws.

Regarding classic buyer's remedies, escrows have reclaimed their position as the most used option. They had lost this position in the past two years, probably because, as money was very cheap, some escrow agreements were charging interest instead of giving it, discouraging parties. However, with interest rates on the rise, the situation has reversed. Bank guarantees, which were widely used some years ago, continue to be rarely used.



Types of sellers' guarantee

W&I insurance

W&I insurance continues to be the most used buyer's remedy in private equity and, compared to 2021, has regained ground. It is clearly consolidated as the most used buyer's remedy and not only within the framework of an exit (41% of the transactions were investments, 18% exits and 41% SBOs). Therefore, the use of W&I insurance has become widespread, both when private equity funds are investing and disinvesting, but its use has focused on clean exits (95% of W&I insurance transactions).

A clean exit is one in which the seller is not liable for the breach of any business warranty. Consequently, if there are any inaccuracies in the seller's R&Ws, the buyer's only remedy would be against the W&I insurer under the W&I insurance policy, and the buyer would not be able to take any action against the seller (or any claims against the seller would be limited to €1). However, in a clean exit, the purchaser is usually able to take action against the seller in cases of fraud, willful misconduct and breach of fundamental warranties.

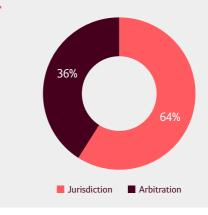


Dispute resolution

The use of arbitration as a dispute resolution mechanism to resolve conflicts arising from agreements has been declining since 2018, with parties opting for this mechanism in only 36% of transactions carried out in 2021 and 2022.

The most common seat of arbitration continued to be Madrid. Arbitration proceedings were mostly managed by the International Court of Arbitration of the International Chamber of Commerce.





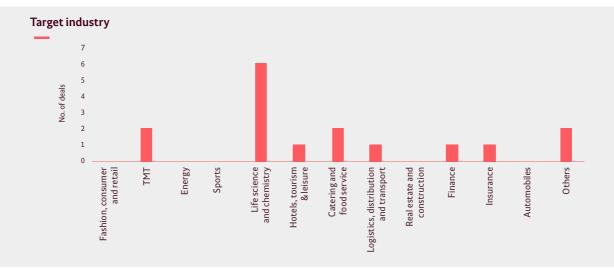
2022 Market trends at a glance

| 1 | Middle market transactions gained traction |
|----|--|
| 2 | Secondary buyouts increased significantly |
| 3 | When the fund acquires a majority shareholding, the fund buys 100% of the target company through an SPV and managers or founders reinvest in the buyer's SPV |
| 4 | There were far fewer auctions |
| 5 | Many deals required a condition precedent due to the need for regulatory approval |
| 6 | 2023 will be marked by the application of the new regulation on foreign subsidies that distort the internal market and the Spanish regulation implementing FDI screening |
| 7 | Locked-box mechanism is consolidated again as the most used pricing mechanism |
| 8 | Equity tickers continue to grow |
| 9 | Working capital was the most used financial parameter for the post-closing adjustment |
| 10 | An 18-month limitation period was once again the most used for business and tax warranties |
| 11 | Excluding clean exits, the most used liability cap for business and tax warranties is between 20% and 30% of the purchase price |
| 12 | The granting of business and tax warranties through a management warranty deed is becoming increasingly common |
| 13 | There are far more anti-sandbagging clauses than pro-sandbagging clauses |
| 14 | W&I insurance is the most used buyer's remedy |
| 15 | The use of arbitration as a dispute resolution mechanism is declining |

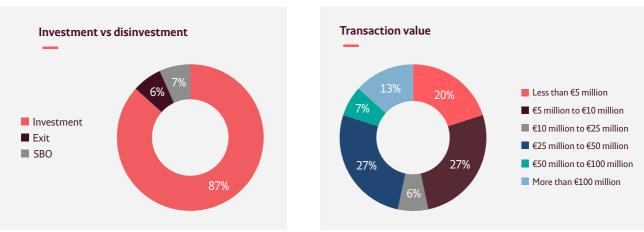
PORTUGAL

Study overview

The private equity market in Portugal was focused on certain sectors, with private equity funds showing a clear preference for the life sciences and TMT. We noted a significant increase in volume in the veterinary sector, much like in Spain, but through small transactions. Following the trend of other jurisdictions, the life sciences sector was the most active

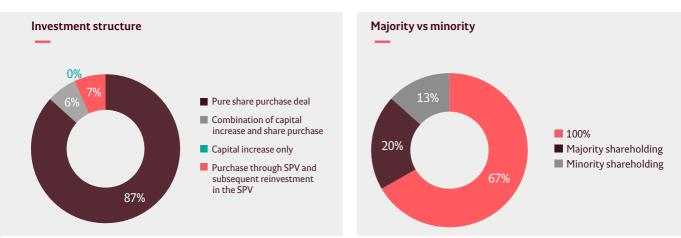


Following a global trend, our advice grew in small and middle market transactions, particularly in those valued at less than \leq 50 million; high-end deals, on the other hand, contracted.



In most transactions, private equity funds were investing instead of disinvesting. If we consider only deals signed in 2022, all the transactions were investment deals. Secondary buyouts (SBOs)—where a private equity firm sells its investment to another private equity firm—and pure exits were uncommon, and those that did occur were concentrated within 2021.

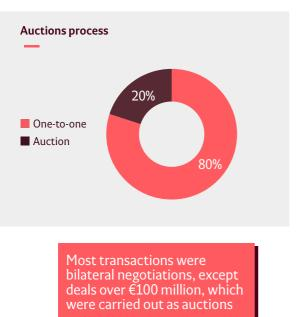
In 2022, all the transactions were investments of private equity funds

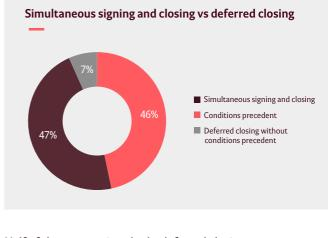


The deal process does not vary substantially across lberia, and when a private equity fund invests, the most common transaction is one in which it buys 100% of the target company's capital stock or takes a majority shareholding through a pure share purchase deal. Most of the transactions were pure share purchase deals

Deal process

Following a trend seen across Europe, only a small number of private equity transactions were carried out as auctions involving multiple potential bidders, and most deals were bilateral negotiations. Transactions worth more than €100 million were the only ones carried out as auctions.

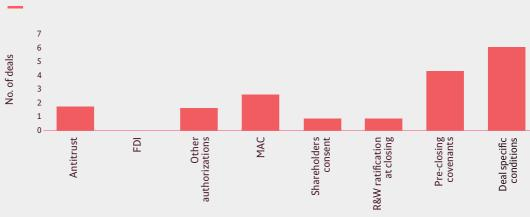




Half of the transactions had a deferred closing, mainly due to the fulfillment of conditions precedent, while the other half had a simultaneous signing and closing.

CUATRECASAS

The transactions included the types of conditions precedent typically found in M&As, such as (i) antitrust clearance or other regulatory authorizations; (ii) absence of material adverse changes (MAC) during the interim period; (iii) more ad hoc conditions precedent related to the deal; or (iv) preclosing covenants.



Types of conditions precedent

Control of foreign investment

Portugal has yet to follow the steps of other EU countries that have implemented specific regulations and tightened restrictions on foreign direct investments (FDIs). In Portugal, the current screening mechanism, approved by Decree-Law 138/2014, of September 15, allows the Portuguese government to investigate and oppose (ex post), if necessary, transactions involving strategic assets in sensitive industry sectors for reasons of national defense and security, or security of supply of services that are fundamental to the national interest.

However, the entry into force of Regulation (EU) 2019/452 (the so-called "FDI Regulation") and the increased awareness of authorities and players of the need for FDI screening has sometimes given rise to the need for risk analysis (particularly when assets of strategic sectors are involved). This has led certain parties to consider the possibility of carrying out a pre-notification— when applicable—in an attempt to obtain a negative clearance. However, to date, a condition precedent has not been necessary in any of the analyzed transactions.

Another important novelty for 2023 is that Regulation (EU) 2022/2560 of the European Parliament and of the Council of 14 December 2022 on foreign subsidies distorting the internal market, known as the Foreign Subsidies Regulation (FSR), which entered into force on January 12, 2023, will apply from July 12, 2023.

Generally, the FSR affects all undertakings that receive foreign subsidies. However, it will be particularly relevant to M&As, as concentrations must be notified in certain cases if foreign subsidies that distort the internal market have been granted; failure to do so will result in serious consequences. This means that, in addition to the analysis required for merger control and FDI, an analysis will have to be carried out to determine whether the transaction requires the

 \sim

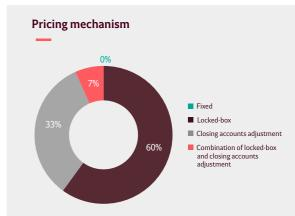
European Commission's authorization under foreign subsidies rules, which will affect the terms and costs of the transaction. Although the FSR will apply from July 12, 2023, the prior notification requirements to obtain authorization for concentrations will not apply until October 12, 2023.

From October 12, 2023, concentrations may require a new prior authorization from the EU in certain cases if foreign subsidies that distort the internal market have been granted

Transactions subject to the approval of the antitrust authorities do not usually include a hell or high water clause, and the purchaser can decide not to assume the conditions that the regulatory authorities impose.

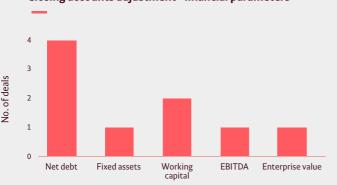
Consideration and pricing mechanisms

As in traditional private M&A transactions, the completion accounts and locked-box mechanisms were used most commonly. The use of the lockedbox mechanism increased significantly in 2021, with 71% of transactions using it (if a combination of locked-box and completion accounts transactions are not included). However, completion accounts adjustment gained strength in 2022, at 44% of the transactions. Net debt was the most used financial parameter for the postclosing adjustment.



The fixed-price mechanism was not used at all.

Generally, locked-box regulations do not usually provide for equity tickers for the seller to be compensated for the financial risk transferred to the purchaser on the locked-box date. However, in one-third of the transactions that included the locked-box mechanism, the leakage amount to be paid was increased by an agreed interest accrued from the leakage date.



Use of the locked-box mechanism increased considerably in 2021 and decreased slightly in 2022

Closing accounts adjustment - financial parameters

CUATRECASAS

Payment of deferred consideration was widely used (in 73% of the transactions), which were mostly earn-outs. When an earn-out is agreed, there are sometimes covenants to protect the seller.

In unstable times, the earn-out mechanism helps parties bridge their different expectations of a company's future performance and is generally used to anticipate future uncertainty.

To address future uncertainty, many deals included earn-outs



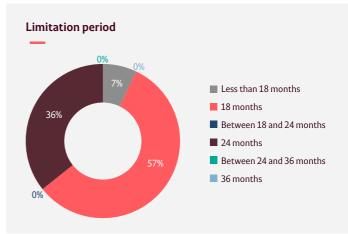
Warranties and specific indemnities

Regarding the seller's liability, the Portuguese market follows the usual M&A trends in crossborder investments: (i) R&Ws are negotiated in share and purchase agreements (SPAs); (ii) SPAs generally include a sole remedy clause for the breach of the seller's warranties (which may be subject to legal exceptions in certain circumstances); and (iii) the seller's indemnity for breach of warranties (except in case of fraud or willful misconduct) is usually limited quantitatively and temporarily.

Most specific indemnities are negotiated on the basis of known contingencies. Generally, they are not subject to any limitation and do not have to follow the claim procedure negotiated under the SPA.

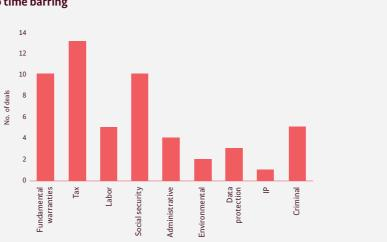
An 18-month limitation period for the seller's warranties was the most used, and subjecting specific issues to time barring as provided by law is common practice, mainly in tax and social security matters, as well as damages related to the breach of a fundamental warranty. However, it is also common in criminal, environmental, administrative, and data protection matters.

Eighteen-month limitation period is also the most used



 \sim

Issues subject to time barring

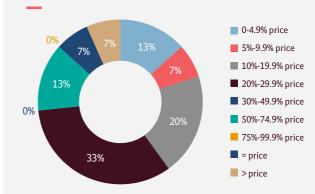


Liability for business and tax warranties was generally capped (usually under 50% of the purchase price), in contrast to fundamental warranties, which were usually limited to the purchase price (86%). In 2021 and 2022, the most common liability cap for business and tax warranties was between 20% and 30% of the purchase price. Depending on the amount of time that has passed since closing, the liability cap can vary; the longer the elapsed time, the lower the limit.



The most used liability cap for business and tax warranties is between 20% and 30% of the purchase price

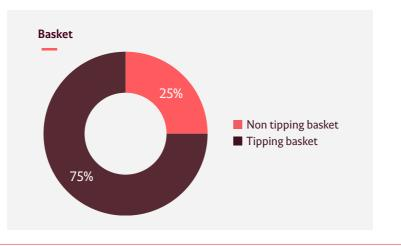
Liability caps - Business warranties



Indemnity for the breach of fundamental warranties was limited to the purchase price in 86% of deals Regarding lower limits, (i) the seller was not usually obliged to indemnify for losses if each loss, considered individually, was less than a certain amount (de *minimis* exclusion or de *minimis* amount); and (ii) almost all deals included a basket or threshold. In these cases, the seller is not liable for damages unless the aggregate amount of the claim, together with all the claims (each over the de *minimis* amount), exceeds the basket or threshold amount.

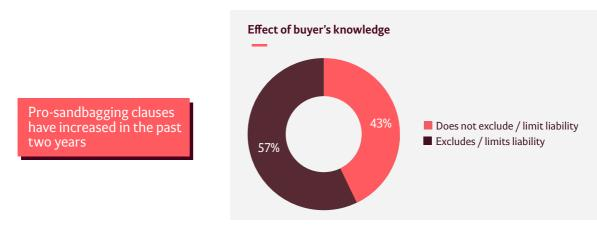
We saw tipping baskets in most transactions, which means the seller is liable for the entire amount and not merely for the excess if the aggregate of claims exceeds the basket amount.

For both the basket and the de *minimis*, the agreement usually expressly excludes breaches of fundamental warranties.



Buyer's knowledge

Almost all deals stated whether the buyer's knowledge of an inaccuracy in R&Ws limits the seller's liability for breach of warranties. In previous years, the most common approach was that the buyer's knowledge excluded or limited the seller's liability. However, this trend has changed slightly, with the percentage of deals where the agreement did not include limitations on the buyer's remedies if the buyer was previously aware of an inaccuracy or breach rising from 20% to 43%.



Guarantees or collateral to secure seller's liability

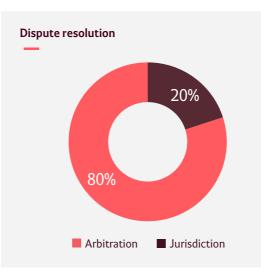
More than 50% of the transactions included guarantees or other collateral to secure the seller's liability, with price retentions being the most used. The use of W&I insurance is limited to high-value transactions. Price retention was the most used seller's guarantee



Disupte resolution

Arbitration is the most common dispute resolution mechanism In Portugal, arbitration is the most common dispute resolution mechanism, with 80% of the transactions using it to resolve conflicts arising from the agreement.

The most common seat of arbitration was Lisbon. The Commercial Arbitration Center of the Portuguese Chamber of Commerce and Industry managed most arbitration proceedings.



CUATRECASAS

2022 Market trends at a glance

| I | 1 | Life sciences sector was the most active |
|---|----|---|
| | 2 | Small and middle market transactions gained traction |
| | 3 | All transactions reviewed were essentially direct investments of private equity funds or add-ons |
| | 4 | Most of the transactions were pure share purchase deals |
| | 5 | Auctions were limited to deals over €100 million |
| | 6 | 2023 will be characterized by the application of the new regulation on foreign subsidies that distort the internal market |
| 1 | 7 | Although the locked-box mechanism is still the most widely used pricing mechanism, its usage has decreased slightly |
| | 8 | Many deals included earn-outs to mitigate future uncertainty |
| | 9 | An 18-month limitation period was once again the most used for business and tax warranties |
| 1 | 10 | The most used liability cap for business and tax warranties is between 20% and 30% of the purchase price |
| | 11 | The use of pro-sandbagging clauses is increasing |
| | 12 | Price retention was the most used guarantee |
| 1 | 13 | Arbitration is the most common dispute resolution mechanism |

 $\hat{\mathbf{x}}$

Key contacts



Francisco J.M. Maroto Partner Private Equity Group Coordinator Madrid franciscoj.martinez@cuatrecasas.com



Antonio Baena Partner London / New York antonio.baena@cuatrecasas.com



Marco Antonio Sanz Partner Barcelona marcoantonio.sanz@cuatrecasas.com



Mariana Norton Partner Lisbon mariana.norton@cuatrecasas.com

| ^ | |
|-------------|--|
| CUATRECASAS | |

| Spain | >Alicante > Barcelona > Bilbao |
|---------------|-------------------------------------|
| & Portugal | > Girona > Lisbon > Madrid > Málaga |
| | > Palma de Mallorca > Porto |
| | San Sebastián > Seville > Valencia |
| | >Vigo > Vitoria > Zaragoza |
| International | >Beijing >Bogotá >Brussels |
| | Casablanca* > Lima > London |
| | >Luanda* > Maputo* > Mexico City |
| | > New York > Santiago de Chile |
| | > Shanghai |

 * in association with the respective local law firm

www.cuatrecasas.com

